Visiting Qatar?

How to apply for Hayya Visit

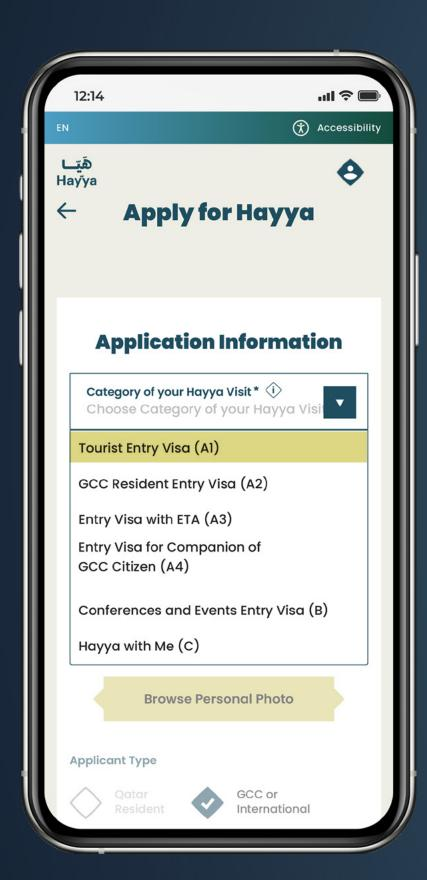


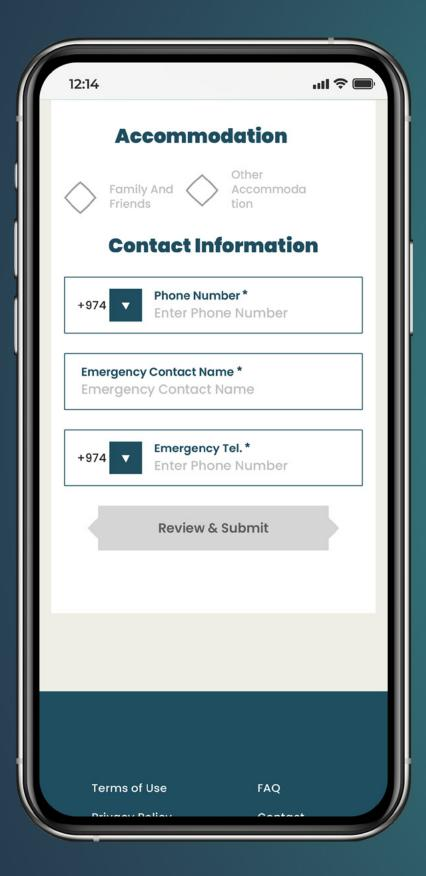
Tourist Entry

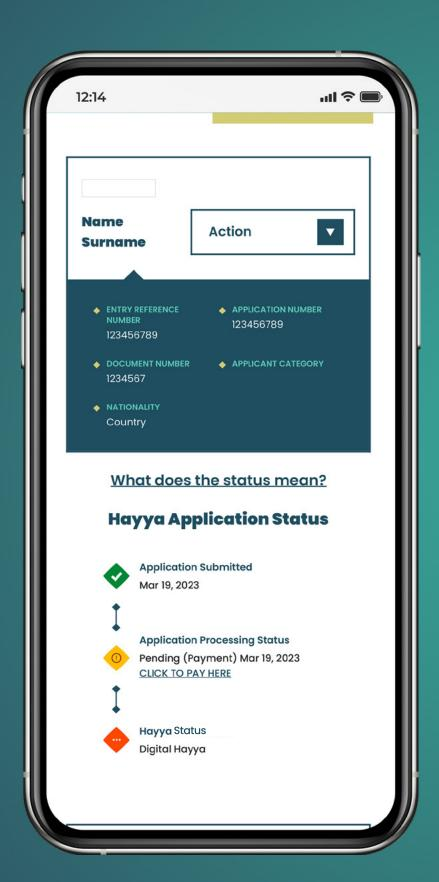
General Tourists from any part of the world can now visit Qatar with Hayya's new Tourist Entry Visa with simpler approvals and less paperwork

To apply use **Hayya app** or go to **hayya.qa**:

Sign up for Hayya or use your existing Hayya account







- 1 Select the entry visa type "Tourist Entry visa (A1)"
- Complete your details like passport and photo
- 3 Validate the information
- 4 Proof of your accommodation confirmation
- 5 Complete your payment of QAR 100
- 6 Receive your entry visa by email or retrieve through Hayya app



- Return ticket
- Ensure all your information matches your travel details